

Comet-S1000 & S1200

Experience a new level of safety with this compact design speed gate





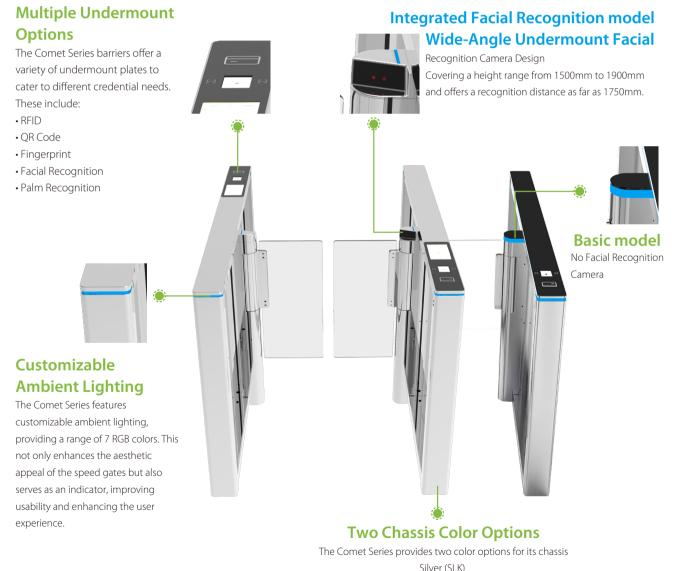
 Compatible with

 Image: ZKBio
 CVAccess

 Image: ZKBio
 CVSecurity

Introduction

The Comet Series by ZKTeco is an innovative multi-credential speed gate featuring a sleek, transparent design that fits seamlessly into corporate settings. Available in single-lane and double wings versions, these gates combine advanced functionality with a lightweight yet robust chassis made of distinctive cast aluminum alloy. They offer customizable ambient lighting with 7 RGB colours and are designed for easy installation. The Comet Series revolutionizes facial recognition with eight undercount options and an ultra-wide-angle lens, ensuring optimal performance for individuals of varying heights, including children and seniors with wheelchairs. The series supports biometric, RFID, and QR code options, and offers flexible lane combinations and diverse material choices to meet specific requirements. Security is enhanced with locked positions, clutch engagement, and automatic barrier opening in emergencies.



Gold (GD)

* Note: The illustration shows the under mount facial recognition.

Key Features

Aesthetic Appeal

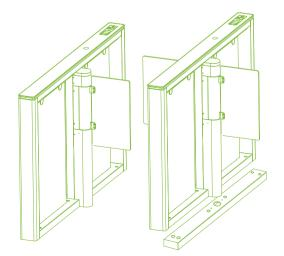
The Comet Series, the newest addition to ZKTeco's barrier line, features an elegantly slim and transparent design that seamlessly integrates into various indoor environments.

Innovative Cast Aluminium

We harness cutting-edge technology to forge a distinctive aluminium alloy for the barrier chassis. This fusion results in a product that combines the lightweight properties of aluminium with the robustness of an alloy.

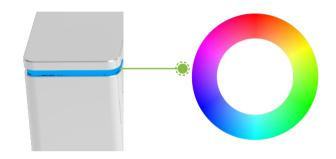
Installation-Friendly Design

The Comet Series is designed for ease of installation, featuring newly developed installation rails that can be pre-installed. The barrier is simply placed on the fixed rail to complete the installation, significantly reducing installation time.



Ambient LED Visual Indicator

An embedded LED strip is situated along the barrier's side, offering a spectrum of 7 RGB colours and a range of visual effects. This feature is fully customizable to meet our customer's unique preferences.



Multi-Credential Compatibility

The Comet series barrier comes with eight different under-mount lid designs and two top-mount accessory sets, offering a variety of credential options including biometric (Face, Fingerprint), RFID and QR codes (steady and dynamic). Customers can select the options that best meet their needs.





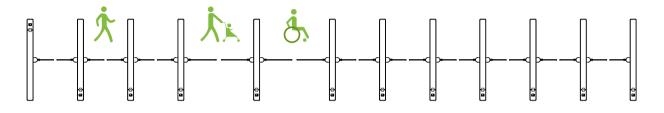






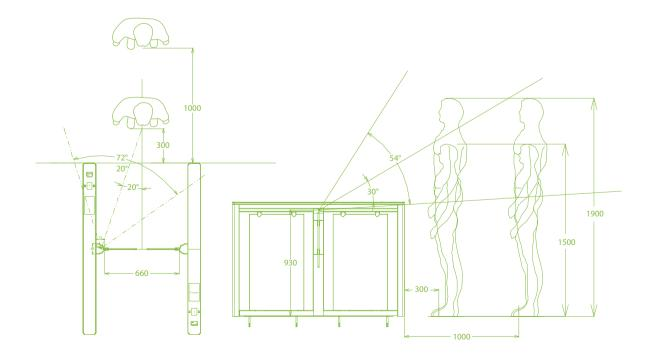
Flexible Lane Combination and Options

To cater to diverse installation environments, the Comet series is available in two models: Comet-S1000 & S1200. These can be combined to create multiple-lane solutions. Additionally, the Comet series offers several leaf options in sizes ranging from 800mm to 1200mm and in different materials like tempered glass and acrylic, offering the flexibility to meet our customers' specific requirements.



Streamlined Facial Recognition System Integration

To achieve an optimal balance between streamlined design and functionality, we've reimagined our facial recognition system. By repositioning the monitor, PCB, and camera, we've enhanced performance. The camera is strategically placed just above the movement mechanism, offering a superior viewing angle that accommodates individuals of varying heights, including children, the elderly, and people with disabilities.



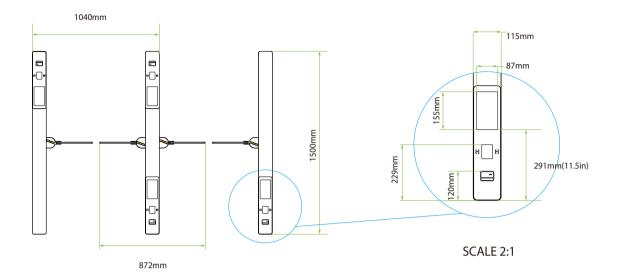
Model	Comet-S1000	Comet-S1200	
Audio Indicator	Internal	Buzzer	
Visual Indicator	LED strip along the lid (7 Colour RGB, Customizable) blue= stand by steady green=normal use steady Red= door closing flashing red= alarm		
Display	1 or 2*7" IPS touch monitor (under mount facial recognition version only)		
Lane Type	Single Lane	Dual wings (with Comet-1000)	
Lane Width	660mm (Standrad) 900mm (Optional)		
Barrier Movement Type	Sw	ing	
Motor	DC brushless motor		
Movement Speed	0.8s Per movement (open/close timing)		
Movement Accuracy	≤1.5 Degree per movement		
Clutch	Mechanical clutch for anti-panic /anti-collision		
Lid Material	Tempered glass (black) (standard)		
Lid Options Authentication Methods	Streamlined under mount options: fingerprint / RFID / QR Code / fingerprint + RFID / fingerprint + QR Code / fingerprint + RFID +QR Code / facial recognition with display Top mount option: mounting pole (compatible with ProFace X / SpeedFace V5L / Elite Pass)		
Chassis Material	Cast aluminium alloy (T=3mm)		
Chassis Colour	Silver (Standard), gold (Optional)		
Door Leaf Material (H*W)	Clear acrylic (630*295mm) (standard) Clear tempered glass (630*295mm)		
IR Sensors	8 pairs (Standard) (High position)		
Motherboard Function	System configuration, access mode configuration, anti-pinch configuration, anti-tailgate configuration etc.		
Motherboard Communication	Fire alarm Port(Relay)*1, RS485 Port*1,		
Controller	PGIC controller (Standard) Others depends on dimensions fitting in (Optional)		
Credential Options	Under mount RFID reader: (support model: ProID Series, Armatura EP10C & Armatura EP20 Series) under mount QR Code Reader: QR500 under mount fingerprint reader: FR1200 / FR1500 under mount facial recognition terminal: G4 Pro Top mount facial recognition terminal: ProFaceX/ Elite Pass/ SpeedFace V5L		
Flow Rate	RFID: 30 passengers per minute QR Code: 30 passengers per minute Fingerprint: 20passengers per minute Face: 15 passengers per minute		
Accessibility	Under mount facial recognition version: adult, children, disability Rest of the versions: adult, children (with care), disability (with care)		
Power Supply	110V / 220V AC @ 50~60Hz		
Power Rating	20VA (stand by) 120VA (operation)		
Fire Signal	Input for voltage free contact		
Noise Level	Less than 60dB		
MTTR	Less than 60minutes		
MCBF	6 million		

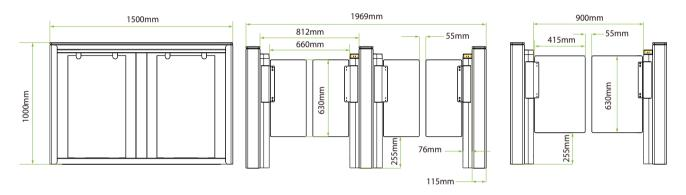
Weight	Gross weight (130kg) Net weight (100kg)	Gross weight (80kg) Net weight (65kg)
Dimension (L*W*H)	1500 * 115 * 1000mm (Standard)	
Dimensions With Packing (L*W*H)	1600 * 160 * 1200mm	
Operating Temperature	-28°C to 60°C	
Operating Humidity	95% RH (non-condensing)	
Certifications	CE, FCC	
Ingress Protection Rating	N/A (waterproof and dustproof) N/A (barrier only) (vandal ressistant)	
Supported Software	ZKEasyGo / ZKBio Access / ZKBio CVSecurity (Depends on equipped access controller)	
Safety Features	Safety force sensing Lower safety sensors Accurate presence sensing Emitter/ receiver infrared sensors technology Logic voltage 24V DC Voltage free contact input for fire alarm fail state Auto opening on power off Anti-panic push opening in operation Wide walkway for wheelchair or easier access Accompanied wheelchair or child passage management (under mount facial recognition version)	
Security Features	Anti-intrusion, anti-tailgating, wrong way enter alarm, Automatically close door no one pass	
Product Delivery	Pre-assembled	
Application Environment	Indoor	
Site Preparation	Flat & level finished floor (base plate in options for unfinished floor)	
Security Level	Middle	
Emergency Mode	Support (door unlock automatically)	
Packing Material	Wooden box	

Color Options

	Gold	Silver
Comet-S1000		
Comet-S1200		

Dimensions





Comet-S1000 & S1200

900mm Lane (optional)

Application Scenarios



Office Building



Conference



Hotel



Station



ZKTECO CO.,LTD.

www.zkteco.com



V 3.8 11/06/2024

CEFC Copyright © 2024 ZKTECO CO., LTD. All rights reserved.